
T200S

HIGH-POWER CONTINUOUSLY TUNABLE LASER

High sweep-speed tunable laser, essential for R&D applications and for testing photonic integrated circuits and optical components.



KEY FEATURES

Up to 200 nm/s scanning speed

Nominal 10 dBm (10mW) over full tunable spectral range

Ultra-low spontaneous emission and narrow linewidth

Wavelength coverage: 1260 nm - 1360 nm or 1500 nm - 1630 nm

Compact form factor

Wavelength tuning and continuous sweep modes

Active mode-hop-free operation

APPLICATIONS

Passive optical components

Photonic integrated circuits

Multipurpose tunable laser for R&D

RELATED PRODUCTS



CTP10 component tester



CT440 component tester



T500S tunable laser



ESSENTIAL FOR OPTICAL SPECTRAL CHARACTERIZATION

A continuously tunable laser is an essential instrument in R&D labs and on production floors. It covers a variety of applications where rapid, continuous wavelength tuning is required.

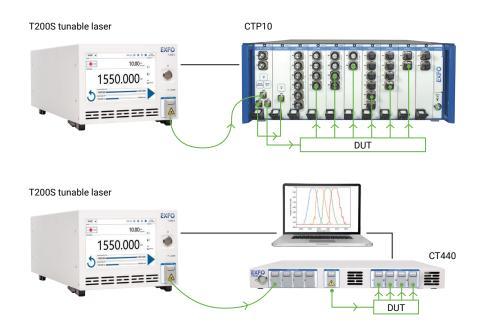
The T200S laser delivers speed and high power while sweeping in addition to narrow linewidth at fixed wavelengths.

Testing high-speed photonic integrated circuits (PICs)

Integrated photonics can include complex optical components with high-contrast spectrum. For instance, a ring resonator may have very sharp features making it difficult to characterize insertion loss. In addition to insertion loss, some devices require extended measurements of return loss or polarization dependent loss, with the same level of accuracy. Finally, simultaneous testing of a large number of devices or outputs from one single device is also required to speed up PIC characterization.

To test such devices, the T200S laser can be jointly operated with the CTP10, EXFO's component testing platform. With high-resolution and high-accuracy spectral measurement, the CTP10 is an integrated solution that leverages the full potential of the T200S for operations at 200 nm/s sweep speed. The T200S is also compatible with the CT440, EXFO's compact component tester operating at 100 nm/s.

For more details, please refer to the CTP10 or CT440 specification sheets.



Optical component testing

The T200S builds on previous innovations for tunable lasers such as ultra-low signal-to-source spontaneous emission ratio (SSSER), high-power cavity and mode-hop-free operation. These three parameters are key for high-quality optical component testing, either at specific fixed wavelengths or through a swept wavelength scan.

In labs or on production floors, the test instrument can be easily operated using the large touchscreen with an ergonomic graphical user interface and it can be fully automated using SCPI commands from the Ethernet port at the back of the unit.

Scientific R&D

In R&D environments, continuously tunable lasers are often used in swept wavelength applications but they can also be required to tune to a particular stable wavelength with narrow linewidth.

The T200S has a dedicated tuning mode that optimizes linewidth while maintaining high power stability.



INDUSTRY-LEADING FEATURES

10 dBm output power with high spectral purity

The T200S exhibits crystal-clear optical spectrum at a nominal optical output power of 10 dBm over the entire tuning range. Indeed, the optical cavity eliminates broadband source spontaneous emission (SSE) without any compromise on optical power, and can be set to an optimized linewidth (< 50 kHz).

High spectral purity is maintained throughout the laser sweep thanks to the active mode-hop control, ensuring reliable wavelength sweeps are achieved over and over again.

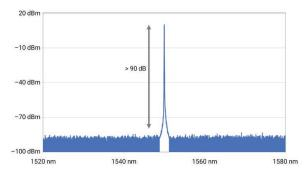


Figure 1. High power and high dynamic range.

High-speed tunability

The T200S can be configured with a scanning speed of 200 nm/s as an option. Where speed is critical, the T200S proves an essential addition to ensure repeatable yet fast measurements. Otherwise, the laser can be set to slower scanning speeds (e.g., for legacy detection systems).

Wavelength tuning or continuously swept wavelength scans

The T200S has two user modes: TUNE or SWEEP. Each is optimized for specific usage. TUNE mode optimizes the laser control to ensure narrow linewidth at any wavelength or provide rapid and accurate "go-to" wavelength tuning. SWEEP mode performs high-speed mode-hop-free scans over the selected wavelength range of the laser.

Automation for high-precision spectral measurements

The T200S is a key part of a spectral characterization system using EXFO's component testing equipment (CTP10 or CT440), resulting in a spectral measurement benefiting from a wavelength uncertainty of ±5 pm and excellent wavelength repeatability. Automation of the new laser source is taken care of by these component testing instruments with limited impact on existing automation programs. As a stand-alone laser, Ethernet control makes it possible to remotely drive the laser from any location.

Compact and easy to use

The half-rack configuration and limited footprint make the T200S an attractive device for lab applications. The screen can be adjusted to suit dark optical lab environments and display relevant information so that you can see it from the other side of the optical bench.

A rackmount accessory is available to mount one or two lasers inside a 19-in rack bench. With control buttons located at the corners of the screen, users can operate the laser while concentrating on the optical setup.

Part of the leading series of continuously tunable lasers

The T200S is part of EXFO's series of continuously tunable lasers that also include the T500S offering adjustable high power, bidirectional sweep functionality and spectral coverage from O-band to U-band.

For more details, please refer to the T500S-HP specification sheet.



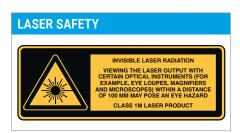
SPECIFICATIONS - OPTICAL CHARACTERISTICS				
Wavelength		T200S-0	T200S-CL	
	Wavelength range (nm)	1260 - 1360	1500 - 1630	
	Wavelength uncertainty (pm)	±5 (typical) ±20		
	Wavelength repeatability (pm)	±5 (typical)		
	Wavelength stability ° (pm)	±5		
	Wavelength resolution setting (pm)	1		
Sweep control	Maximum speed (nm/s)	100 (200 optional)		
	Adjustable speed (nm/s)	20, 50, 100 (200 optional)		
	Mode-hop-free operation	Active mode-hop cancellation		
Optical power	Nominal output power over full wavelength range (dBm)	10		
	Power stability ° (dB)	±0.01 (typical)		
Spectral characteristics	Linewidth d (10 μs integration time) (kHz)	< 25 (typical)		
	Linewidth d (100 μs integration time) (kHz)	< 250 (typical)		
	Side mode suppression ratio ^e (SMSR) (dB)	> 45		
	Signal-to-source spontaneous emission ratio (SSSER) (dB)	90 (typical)		
	Signal-to-total-source spontaneous emission ratio ⁹ (STSSER) (dB)	75 (typical)		
	Relative intensity noise h (RIN) (dB/Hz)	-145		
Optical output	Optical fiber type ¹	PM optical fiber, FC/APC connector		
	PER (dB)	17 (typical)		

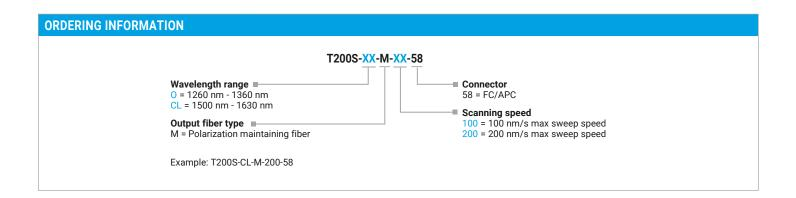
All specifications given at constant temperature ± 1 °C, after wavelength full reference, between 18 °C and 28 °C (unless otherwise stated), after a 60-minute warm-up and for wavelength not equal to water peak.

- a. TUNE mode, high accuracy setting.
- $b. \ \ \text{TUNE mode, high accuracy setting and for wavelength tuning from low to high wavelengths}.$
- c. Over one hour and at a temperature of 21 °C ± 1 °C. Measured at 10 dBm. Stability expressed as ± half difference between max and min values measured within 60-minute window.
- d. In TUNE mode, optimized linewidth setting, at 10 dBm and at a temperature of 21 $^{\circ}\text{C}$ ± 1 $^{\circ}\text{C}$.
- e. At 10 dBm, at 21 °C \pm 1 °C. For T200S-0: 1270 nm to 1360 nm.
- f. Measured over a bandwidth of 0.1 nm, at 10 dBm, for the center wavelength.
- g. Measured over a span of 100 nm with an exclusion zone of ± 0.6 nm $\,$ around the signal. Laser at center wavelength.
- h. RIN within 100 MHz 3 GHz range with RBW = 30 kHz. For T200S-0: 1270 nm to 1360 nm.
- i. Fiber's slow axis and polarization aligned with key connector.



SPECIFICATIONS - HARDWARE			
	Operating temperature	15 °C to 35 °C (59 °F to 95 °F)	
Environmental conditions	Operating humidity	< 80% (non-condensing)	
	Warm-up time (hour)	1	
Dhysical footneint	Size (L x H x D)	217 mm x 173 mm x 441 mm (8 ⁹ / ₁₆ in x 6 ¹³ / ₁₆ in x 17 ³ / ₈ in)	
Physical footprint	Weight	9 kg (20 lb)	
	Monitor	7 in capacitive touchscreen	
Connectivity	Remote communication	Ethernet RJ45 LAN 10/100/1000 Mbit/s	
Connectivity	Electrical BNC ports	1x trigger IN, 1x trigger OUT, power monitoring and wavelength monitoring	
	USB ports	USB 3.0 (1), USB 2.0 (2)	
Security	Laser safety	Class 1M	
Security	Power supply	100 - 240 V AC; 50/60 Hz; 0.65 - 0.3 A	
Accessories (sold separately)	Rackmount	4U tablet accommodating 2 units	





EXFO headquarters **T** +1 418 683-0211 **Toll-free** +1 800 663-3936 (USA and Canada)

EXFO serves over 2000 customers in more than 100 countries. To find your local office contact details, please go to www.EXFO.com/contact.

Printed in Canada 23/05

For the most recent patent marking information, please visit www.EXFO.com/patent. EXFO is certified ISO 9001 and attests to the quality of these products. EXFO has made every effort to ensure that the information contained in this specification sheet is accurate. However, we accept no responsibility for any errors or omissions, and we reserve the right to modify design, characteristics and products at any time without obligation. Units of measurement in this document conform to SI standards and practices. In addition, all of EXFO's manufactured products are compliant with the European Union's WEEE directive. For more information, please visit www.EXFO.com/recycle. Contact EXFO for prices and availability or to obtain the phone number of your local EXFO distributor.

For the most recent version of this spec sheet, please go to www.EXFO.com/specs.

In case of discrepancy, the web version takes precedence over any printed literature.

