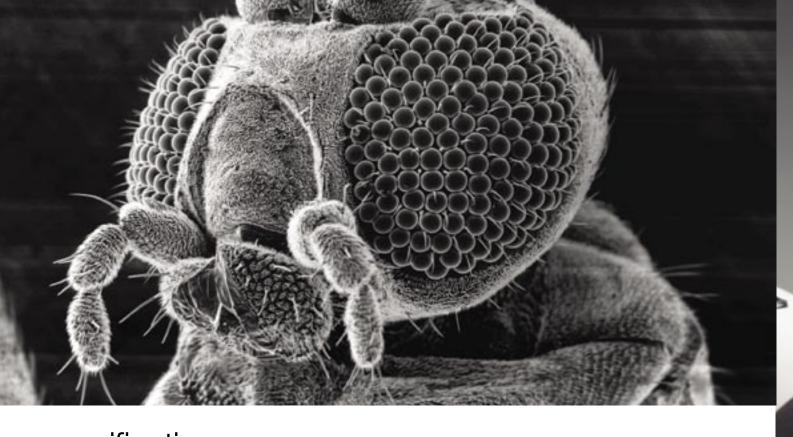
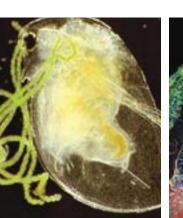
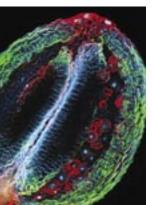
Dewinter

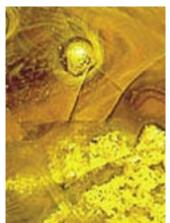


specifications

Model no.	DGI 330	DGI 510	DGI 810	DGI 330 C	VGI 2000	VGI 3000	VGI 2000 DUAL	VGI 5000
Sensor Type	CMOS 3 MP	CMOS 5 MP	CMOS 8 MP	CCD 3MP	CMOS 2 MP	CMOS 3MP	CMOS 2MP	CMOS 5MP
Sensor Manufacturers	Aptina	Aptina	Aptina	Sony	Omnivision	Omnivision	Omnivision	Omnivision
Resolution	2048 x 1536	2592 x 1944	3264 x 2448	2048 x 1536	1200 x 1600	2048 x 1536	1200 x 1600	2592 x 1944
Frame Rate	8-30 fr/sec	7-30 fr/ sec	2-30 fr/sec	7-25 fr/sec	35 fr/sec	35 fr/sec	35 fr/sec	35 fr/sec
White balance	Automatic	Automatic	Automatic	Automatic	Manual	Manual	Manual	Manual
Lens Mount	C/CS	C/CS	C/CS	C/CS	C/CS	C/CS	C/CS	C/CS
Output	USB-2.0	USB-2.0	USB-2.0	USB-2.0	VGA	VGA	VGA/USB	VGA
Remote Function	NA	NA	NA	NA	NA	NA	NA	Available









Dewinter

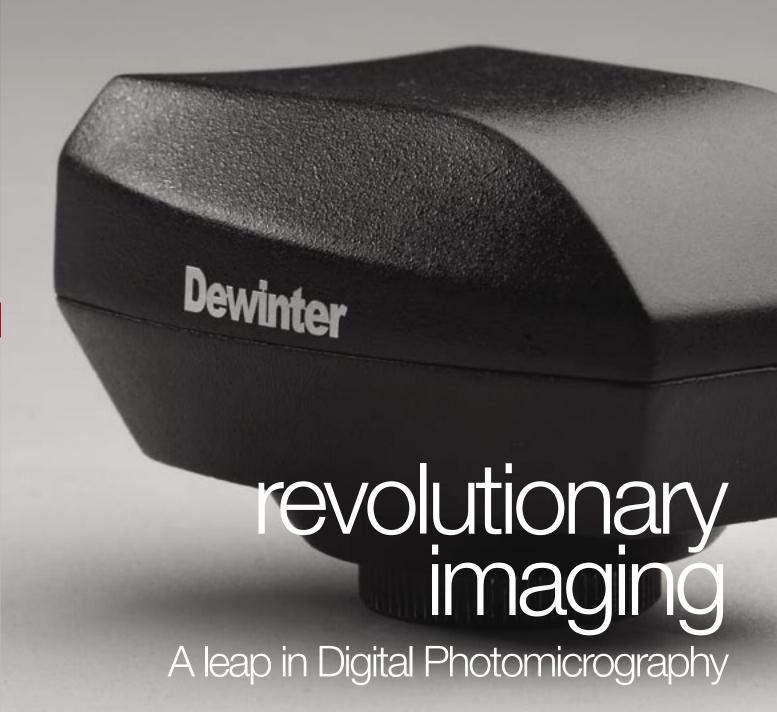
Italy
Dewinter Technologies admin@dewinteritaly.com

Dewinter(HK) Instruments hongkong@dewintermicroscope.com

Dewinter Labortechnik germany@dewintermicroscope.com

Dewinter Microtek(Canada) Ltd. canada@dewintermicroscope.com

Dewinter Optical Inc. admin@dewinterindia.com



Dewinter













VGI 3000

Sophisticated Microscope Cameras

Dewinter has the right camera for every application to record exactly what you see through our high-performance instruments. Photographs with a resolution of upto 8 million pixels, ultra high sensitivity and optimum color fidelity are possible with our Microscope Cameras.

Imaging and Analysis of the Finest Details

Dewinter's product range covers digital Microscope Cameras with intuitive software for archiving, measurement, analysis and presentation. 100% reproducibility of the exposures and highly convenient remote control of the cameras and ensure a fast and economical workflow.

Integrated design and packed with features

Dewinter microscope cameras are feature-packed, high-resolution digital microscope cameras. With their easy-to-use interface, spectacular high-resolution image capturing these digital microscope cameras are a must-have for industrial and scientific applications.

Features

- Fully integrated package with digital camera and the best bundled imaging software for managing your imaging workflow.
- Smooth, live color preview on the computer display.
- Great for brightfield microscopy, polarized light, reflected or

transmitted light, video, Nomarski DIC and macro applications

DGI 810

- Standard C/CS-Mount makes connection to any metallograph, microscope, or stereozoom microscope easy. Macro lens setups are also supported!
- Superb color rendition with auto and manual white balance controls
- Cameras in the industry that gives you the ability to create unique

- customizable image overlays for reference, alignment, or comparison to the live preview
- Autoexposure function and storage of user presets for improved workflow
- High resolution images or AVI fullmotion video files, which can all be stored and managed simply
- Select from a family of digital microscope cameras.

- True plug-and-play camera allows installation in minutes!
- Measurement on live and captured images.
- Support Time-lapse image capture.
- Connects to almost every microscope with a standard digital camera microscope coupler.
- Adjustable region of interest means smaller file sizes when capturing digital images!
- Several Models to choose from



VGI 2000D



One button hi-resolution imaging

Welcome to the world of Dewinter Microscope Cameras

Our fine selection of digital computer connected microscope cameras allows your existing microscopy equipment to be turned into a state-of-the-art digital microscopic imaging system. Choose from our wide range of high pixel resolution models. We have the right digital image capture equipment to fit your budget and requirement.

