SFD-114174-06SF-P1

D-Band Amplitude Detector, Small Signal, Positive

Description:

Model SFD-114174-06SF-P1 is a D Band amplitude detector that can be used for full or narrow band applications. The detector is zero biased and intended for small signal detection purposes. With a distinct circuitry design and careful diode selection, the detector exhibits high sensitivity and extremely flat output characteristics across the full waveguide operating bandwidth. The detector is designed to have a 10 MHz video bandwidth and a 1 $M\Omega$ video output impedance. The minimum detectable signal level is approximately -50 dBm.

Features:

- **Full Waveguide Band Operation**
- High Sensitivity Without Tuning

Electrical Specifications:

High Sensitivity Stability Over Broad **Temperature Range**

Applications:

- Radar Systems
- **Communication Systems**
- **Test instrumentations**

Parameter	Minimum	Typical	Maximum
Frequency	110 GHz		170 GHz
Sensitivity*		300 mV/mW	
Sensitivity Flatness		±2.0 dB	
RF Input Power		-20 dBm	
RF Power Handling			+17 dBm
Video Bandwidth		10 MHz	
Detection Speed, Rise Time (50 Ohm Load)		5 Nano Second	
Output Voltage Polarity	Positive		
Specification Temperature		+25 °C	
Operating Temperature	-40 °C		+85 °C

*Note: The sensitivity is for the input signal level -20 dBm or below. eter, Inc.

Mechanical Specifications:

Item	Specification	
RF Port	WR-06 Waveguide with UG-387/U-M Flange	
DC Port	SMA (F)	
Case Material	Aluminum	
Finish	Gold Plated	
Weight	0.4 Oz	
Outline	FD-D1-A	

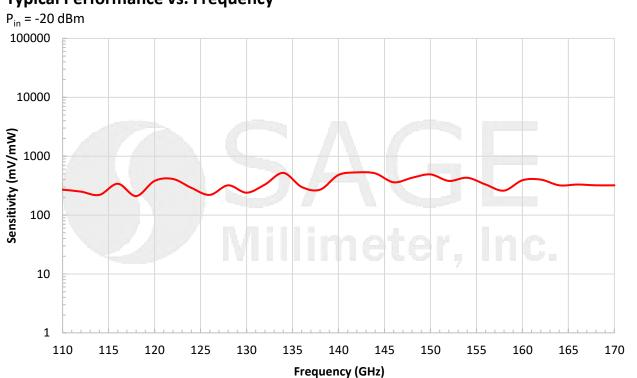


www.sagemillimeter.com | 3043 Kashiwa Street, Torrance, CA 90505 Phone: 424-757-0168 | Fax: 424-757-0188 | Email: sales@sagemillimeter.com



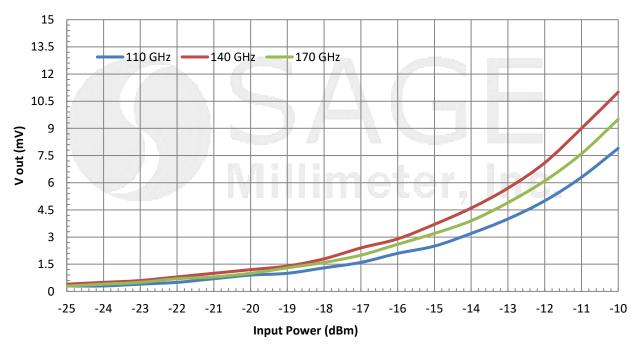


D-Band Amplitude Detector, Small Signal, Positive



Typical Performance vs. Frequency

Typical Detected Voltage vs. Input Power



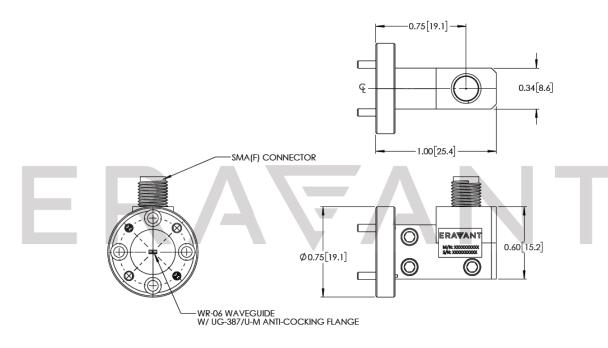
RoHS

www.sagemillimeter.com | 3043 Kashiwa Street, Torrance, CA 90505 Phone: 424-757-0168 | Fax: 424-757-0188 | Email: sales@sagemillimeter.com Rev. 1.1

SFD-114174-06SF-P1

D-Band Amplitude Detector, Small Signal, Positive

Mechanical Outline: (Unless otherwise specified, all dimensions are in inches)



Note:

- All data presented is collected from a sample lot. Actual data may vary unit to unit.
- All testing was performed under +25°C case temperature.
- The negative output voltage polarity is offered under the model number **SFD-114174-06SF-N1**.
- The amplitude detector is a small signal detector. The sensitivity shown is for RF signal -20 dBm or lower.
- SAGE Millimeter, Inc. reserves the right to change the information presented without notice.

Caution:

- Exceeding absolute maximum ratings will damage the device.
- The device is static sensitive. Always follow ESD rules when working with the device.
- Any foreign objects in the waveguide will cause performance degradation and can possibly damage the device.
- Proper torque, 8.0 ± 0.15 inch-pounds (0.92 ± 0.05 Nm), should be applied. SAGE Millimeter torque wrench, model SCH-08008-S1, is highly recommended.



