

W-Band Amplitude Detector, Small Signal, Negative

Description:

Model SFD-753114-103-10SF-N1 is a W Band amplitude detector that can be used for full or narrow band applications. The detector is zero biased and intended for small signal detection purposes. With a distinct circuitry design and careful diode selection, the detector exhibits high sensitivity and extremely flat output characteristics across the full waveguide operating bandwidth. The detector is designed to have a 10 GHz video bandwidth and a 1 M Ω video output impedance. The minimum detectable signal level is approximately -50 dBm.



Features:

- Full Waveguide Band Operation
- High Sensitivity Without Tuning
- High Sensitivity Stability Over Broad Temperature Range

Applications:

- Radar Systems
- Communication Systems
- Test instrumentations

Electrical Specifications:

Parameter	Minimum	Typical	Maximum
Frequency	75 GHz		110 GHz
Sensitivity*		800 mV/mW	
Sensitivity Flatness		±2.0 dB	
RF Input Power		-20 dBm	
RF Power Handling			+17 dBm
Video Bandwidth		10 GHz	
Detection Speed, Rise Time (50 Ohm Load)		0.1 ns	
Output Voltage Polarity	Negative		
Specification Temperature	/A /	+25 °C	
Operating Temperature	-40 °C		+85 °C

^{*}Note: The sensitivity is for the input signal level -20 dBm or below.

Mechanical Specifications:

Item	Specification	
RF Port	WR-10 Waveguide with UG-387/U-M Anti-Cocking Flange	
DC Port	SMA (F)	
Case Material	Aluminum	
Finish	Gold Plated	
Weight	0.6 Oz	
Outline	FD-W1-103-A	



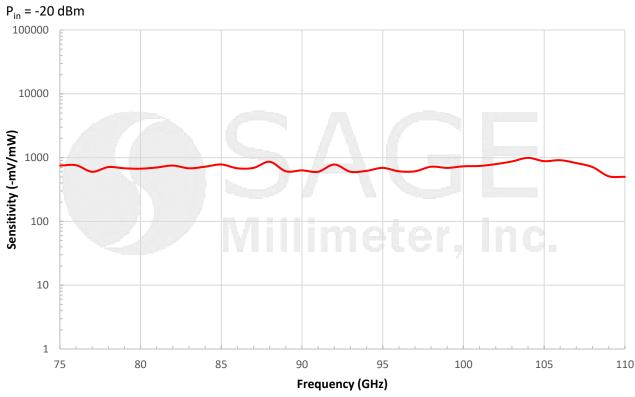
www.sagemillimeter.com | 3043 Kashiwa Street, Torrance, CA 90505 Phone: 424-757-0168 | Fax: 424-757-0188 | Email: sales@sagemillimeter.com



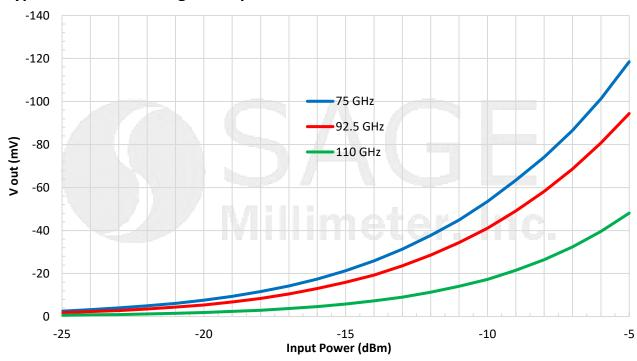


W-Band Amplitude Detector, Small Signal, Negative

Typical Performance vs. Frequency



Typical Detected Voltage vs. Input Power





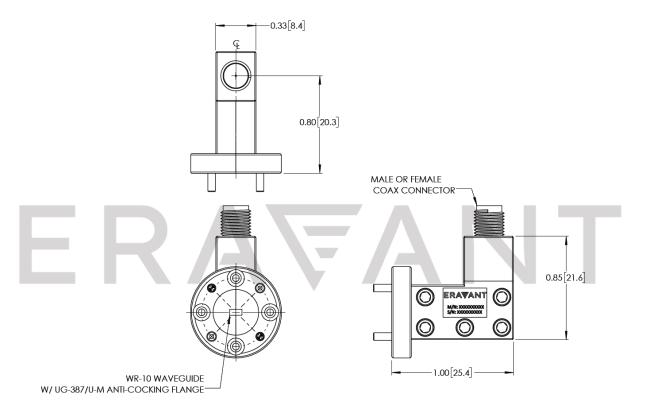
www.sagemillimeter.com | 3043 Kashiwa Street, Torrance, CA 90505 Phone: 424-757-0168 | Fax: 424-757-0188 | Email: sales@sagemillimeter.com





W-Band Amplitude Detector, Small Signal, Negative

Mechanical Outline: (Unless otherwise specified, all dimensions are in inches)



Note:

- All data presented is collected from a sample lot. Actual data may vary unit to unit.
- All testing was performed under +25°C case temperature.
- The positive output voltage polarity is offered under the model number **SFD-753114-103-10SF-P1**.
- The amplitude detector is a small signal detector. The sensitivity shown is for RF signal -20 dBm or lower.
- SAGE Millimeter, Inc. reserves the right to change the information presented without notice.

Caution:

- Exceeding absolute maximum ratings will damage the device.
- The device is static sensitive. Always follow ESD rules when working with the device.
- Any foreign objects in the waveguide will cause performance degradation and can possibly damage the device.
- Proper torque, 8.0 ± 0.15 inch-pounds (0.92 ± 0.05 Nm), should be applied. **SAGE Millimeter** torque wrench, model SCH-08008-S1, is highly recommended.



