

Innovative Communication Solutions

WAYFARER[™] WDA120KU

1.2m Ku-Band Drive-Away

Norsat's solution for reliable and easy-to-deploy mobile communications. The solid, low weight, and low height reflector mount deploys easily for fast and reliable satellite acquisition. Whether mounted on an emergency vehicular command center or a mobile broadcast van − count on Norsat's WAYFARER™ drive-away terminals for drive-away broadband-level communications capability.

FEATURES

- Easy and intuitive LinkControl[™] Interface
- · Heavy duty platform and reflector folding design
- · Lightweight and durable carbon fiber reflector
- · Fast, simple, intuitive one-button deployment on ACU
- From "stow-to-go" in under 8 minutes
- · Automatic 3-axis acquisition
- · Wide range of Norsat BUC and LNB configurations
- · Includes easy-to-use IRU ACU for indoor operation



SPECIFICATIONS

ELECTRICAL

Reflector aperture 1.2m
Reflector material Carbon fiber
Reflector type Offset

 Tx frequency
 13.75 to 14.5 GHz

 Rx frequency
 10.70 to 12.75 GHz

 Tx gain
 42.8+20log(f/14.25) dBi

 Rx gain
 41.5+20log(f/12.5)dBi

Polarization Linear
Cross polarization (On-Axis) ≥35 dB

Rx/Tx isolation Rx \geq 40dB Tx \geq 85 dB Sidelobe First sidelobe \leq -14 dB

Azimuth range $\pm 200^{\circ}$ Elevation range 10° to 90° Polarization range $\pm 90^{\circ}$

Azimuth speed 0.1°/s to 6°/s
Elevation speed 0.1°/s to 6°/s
Polarization speed 0.1°/s to 6°/s
Feed interface WR75

Power supply AC110-230V 50/60Hz, rated 200W, 500W max

MOUNTING

Weight ≤85 Kg


Stowed size 176 cm (L) \times 121 cm (W) \times 38 cm (H)

ENVIRONMENTAL

Wind load - operational 72 km/h
Wind load - survival 90 km/h
Temperature -30°C to +55°C
Humidity 0-95%
Water ingress IP 65



WAYFARERWDA120KU1.2MKU-BANDAUTODRIVE-AWAYANTENNA



- A Primary ACU Display
- B Navigation / Entry keys
- C Status Indicator
- D Power Switch
- E Firmware Upgrade Console Input

HOW TO ORDER

WDA120KU-NA

AC POWER PLUG

 NA = North America
 (NEMA 5/15)

 UK = United Kingdom
 (BS 1363)

 EU = Europe
 (CEE 7/7)

 IEC = IEC
 (60320 CIA)

 CN = China
 (Type I Plug)

ACCESSORY OPTIONS

BUC OPTIONS	BUC (Type N Connector)	BUC POWER SUPPLY	BUC M & C CABLE	BUC MOUNTING BRACKETS
2W	ELMTBKU002	Via IFL Cable Connection	Not Applicable	WDA120KUMT-004
3W	ELMTBKU003	Via IFL Cable Connection	Not Applicable	WDA120KUMT-004
4W	ELMTBKU004	Via IFL Cable Connection	Not Applicable	WDA120KUMT-004
6W	ELMTBKU006	Via IFL Cable Connection	Not Applicable	WDA120KUMT-006
8W	ELMTBKU008	Via IFL Cable Connection	Not Applicable	WDA120KUMT-008
10W	ELMTBKU010	Via IFL Cable Connection	Not Applicable	WDA120KUMT-010
16W	ATOMBKU016	PS300-AT1(NA/UK/EU/IEC)	CABLEM+C-AT10	WDA120KUMT-024
20W	ATOMBKU020	PS300-AT1(NA/UK/EU/IEC)	CABLEM+C-AT10	WDA120KUMT-024
40W	ATOMBKU040	PS300-AT1(NA/UK/EU/IEC)	CABLEM+C-AT10	WDA120KUMT-024

LNB OPTIONS

LNB 1000H or HS1000, with Type F (75 Ohm) Connector

 IFL CABLE OPTIONS
 NN-FF
 NN-NN

 IFL Cable (10m)
 IFL-NN-FF-10
 IFL-NN-NN-10

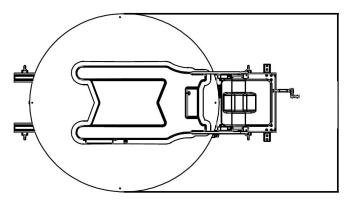
MODEM CABLE OPTION (For iDirect product only)

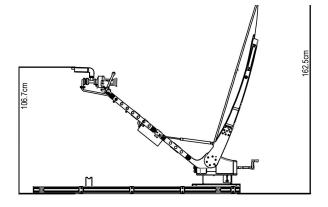
MOD-CABLE

INTEGRATION

WF-INT Assembly, function verification, and pointing test (standard product/RF packages only)

 $Custom\ integration\ also\ available.\ Contact\ sales@norsat.com\ for\ more\ information.$







sales@norsat.com www.norsat.com